

underlined)

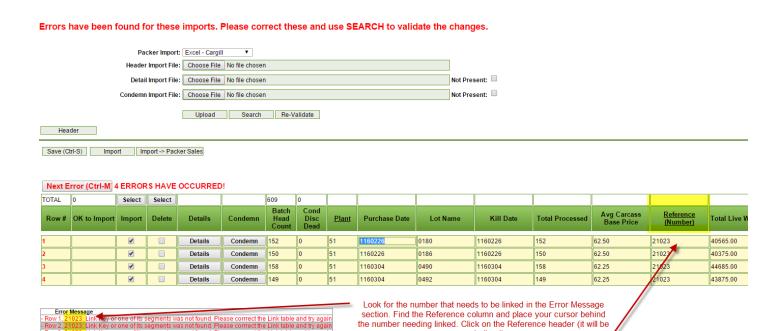


Phone 952.215.3233 • Fax 877.289.3860 • support@metafarms.com

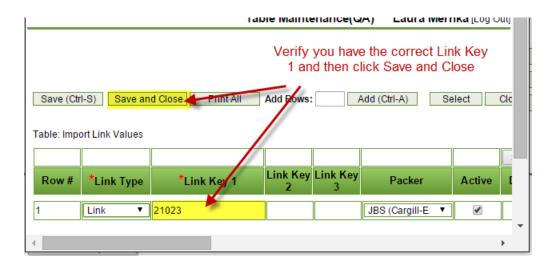
## **Fixing Link Errors**

Link Errors are new Producer and Plant numbers being introduced into the system. You will see these errors any time you import for a new Packer or for a new Producer.

To Fix the Link Error



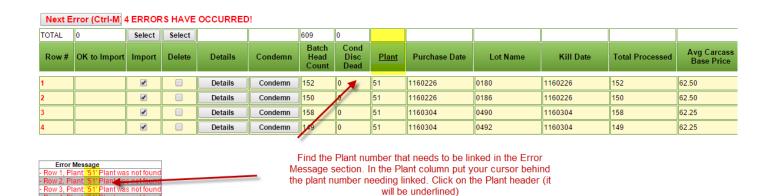
The Link popup will open.



1 | Page Updated: 3/10/2016

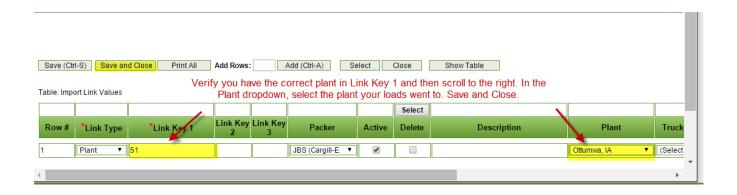
Click Search to refresh your screen. If loads are Ok to Import, import as usual.

If you are shipping to a new plant, that link will also need to be created. \*\*Note if the Plant is a Swift plant this step will not work. Please contact Customer Support.



The Link popup will open.

Save (Ctrl-S) Import Import -> Packer Sales



Click Search to refresh your screen and your loads will be Ok to Import.

